

Use this activity guide to learn how you can use the 4Rs – Rethink, Reduce, Reuse, Recycle – to protect the Earth!

**SUPER SORTING CHALLENGE!** – Where does each item go when we're done using it? Draw a line from each item to the garbage, recycling, foodcycling, and donate bins.



#### **Answer Key**

Donate – T-shirt, computer; Recycle – tin can, water bottle, soda can, juice box, paper, milk carton; Foodcycling/compost – apple core, Donate – T-shirt, computer; Recycle – tin can, water bottle, soda can, juice box, paper, milk carton; Foodcycling/compost – apple core, Danana peel, chicken bones, carrot tops, egg shells; Trash – pet waste, plastic utensils, straw, chip bag

# Explore your creative side with these simple reuse arts and crafts!

## Paper tube bird feeder

Supplies needed: toilet paper or paper towel tube, peanut butter (or similar nut-free alternative), yarn/string, bird seed





- Smear peanut butter on paper tube
- Roll paper tube in bird seed
- Thread string through tube and tie a knot
- Hang the bird feeder outside – enjoy birdwatching!



# Leaf stamp art with reuse paper

*Supplies needed:* Washable paint, leaves, paint brush, reuse or scrap paper



#### Instructions


- $\circ \quad \text{Paint one side of a leaf}$
- o Stamp reuse paper using leaf
- Repeat (as desired)
- Enjoy your art!



# THE PATH OF TRASH



# Label the Landfill!









All of our stuff is made from materials we get from nature. We call these materials <u>natural resources</u>.

What natural resources are used to make these everyday items? Draw a line to match the items to the natural resource used to make it. *Hint: Natural resources can be used more than once.* 

#### **EVERYDAY ITEMS**

#### **NATURAL RESOURCES**





Trees - cereal box, paper; Rocks - bike, aluminum can; Oil - chip bag, plastic bottle (xod lears - cereal by

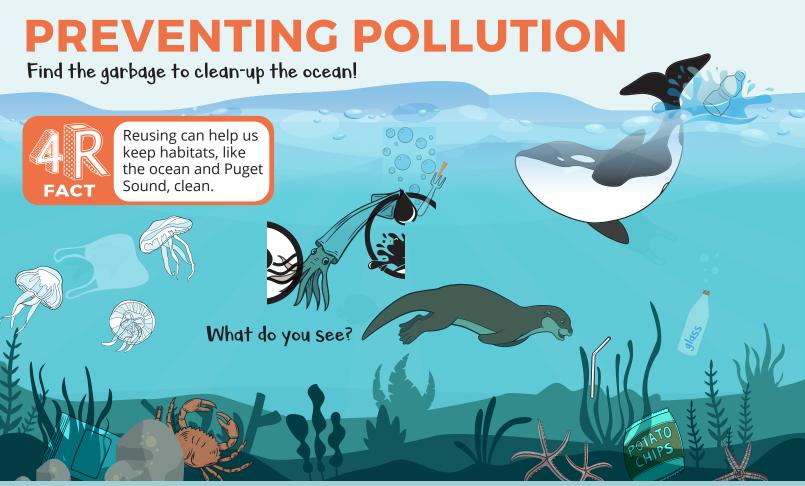
How can you **RETHINK**, **REDUCE**, **REUSE**, and **RECYCLE** to protect Earth? Start by taking the 4R pledge to save natural resources and protect habitat! Which actions will you and members of your household take to help?

## I pledge to:

- □ Rethink what I throw away and try to make less garbage
- □ Reduce how much paper I use to save trees
- □ Reuse or donate old toys, books, and clothing
- □ Recycle paper, plastic bottles and aluminum cans because everything is made from nature

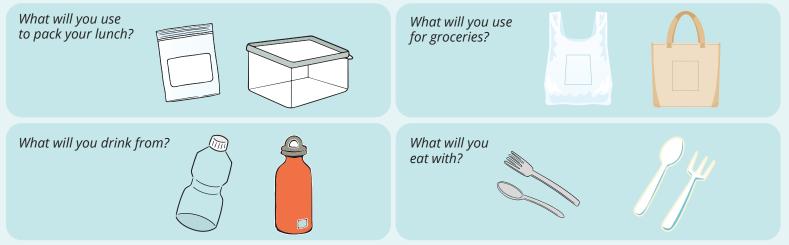
### to protect habitat!

#### Signature\_



Auswer Key ged harde fork, plastic bottle, glass bottle, chip bag, straw, sandwich bag, diasonale e grande e gr

Rethink and Reuse Can you choose to REUSE to keep habitats clean? Hint: Items we can reuse usually last longer!



These items above are reusable and will last longer: reusable lunch container, reusable water bottle, cloth bag, reusable silverware



What is one thing you can recycle?\_\_\_\_\_

What is one thing you can reuse?

What is one thing you can reduce (you didn't need in the first place)?



For alternate formats, interpreters, or reasonable accommodation requests please phone at least 48 hours in advance 425-452-6932 (voice) or email recycle@bellevuewa.gov. For complaints regarding accommodations, contact City of Bellevue ADA/Title VI Administrator at 425-452-6168 (voice) or email ADATitleVI@bellevuewa.gov. If you are deaf or hard of hearing dial 711. All meetings are wheelchair accessible.

If you have any questions regarding the ADA statement above or need help please reach out to ADA Coordinator Blayne Amson, bamson@bellevuewa.gov or 425-452-6168.