GREEN GENIUS



CONSERVATION ACTIVITY GUIDE FOR GRADES K-5 AT HOME!





CUT OUT THIS BADGE AND

ATTACH WITH STRING OR TAPE

TO WEAR. LET YOUR HOUSEHOLD KNOW YOU ARE A GREEN GENIUS.





TAKE THE GREEN GENIUS PLEDGE

ARE EACH OF YOUR HOUSEHOLD MEMBERS A GREEN GENIUS?

IF THEY CAN ANSWER "YES"

TO EVERY QUESTION,
THEN THEY ARE!

Will you place only clean, empty, dry recyclable items in the recycling bin?
1 100 John Die Lee Lee Loo John S Din 1

- Will you put food scraps in the vard waste bin?
- Will you turn off running water when you are not using it?
- Will you turn off lights in empty rooms and when light isn't needed?





HERE ARE WAYS TO REDUCE WASTED FOOD

COLOR AND CUT OUT THE SIGN BELOW TO LABEL PART OF YOUR REFRIGERATOR

FOR FOODS THAT SHOULD BE EATEN FIRST BEFORE THEY EXPIRE



LOOK AT EACH FOOD
ITEM IN YOUR
REFRIGERATOR FOR
A PRINTED DATE.
ARE ANY DATES COMING
UP SOON? PLACE
FOOD ITEMS THAT HAVE
AN UPCOMING DATE IN
THE AREA BY YOUR
"EAT SOON" SIGN.
WHEN YOU ARE HUNGRY,
TRY TO EAT THESE ITEMS
FIRST SO THEY DON'T
GO TO WASTE!

WHAT DO THE DATES ON YOUR FOOD MEAN?

SELL BY:

This tells the store how long they can sell the item. You have extra time after this date to eat the item but eat these soon.

BEST BY:

This tells us the food will taste best until this date. You have extra time after this date to eat this item but eat these soon.

USE BY:

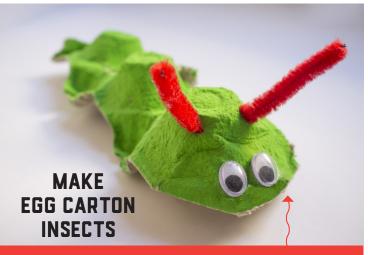
This is the date you should eat the item by. Eat on or before this date.

LOOK IN YOUR REFRIGERATOR AND WRITE DOWN WHAT YOU SEE ON EACH FOOD ITEM TO COMPLETE THIS CHART.

ITEM	DOES IT SAY SELL BY, BEST BY OR USE BY? WRITE WHAT IT SAYS BELOW.	IS THIS SOMETHING YOU NEED TO EAT SOON, OR DO YOU HAVE MORE TIME?



REUSE ITEMS TO MAKE ART!



SAVE OLD EGG CARTONS AND CREATE INSECTS WITH THEM.

CUT OUT SECTIONS OF EGG CUPS. COLOR THEM.

DRAW EYES AND A FACE ON THE FRONT. USE PIPE

CLEANERS OR PAPER SCRAPS TO MAKE LEGS AND ANTENNAE!



MAKE A GLASS JAR TERRARIUM AND WATCH IT GROW!



TO MAKE A SHAKER INSTRUMENT, PUT STONES OR COINS IN THE CAN. CUT OUT A CARDBOARD CIRCLE FROM AN OLD BOX THAT IS THE SAME SIZE AS THE TOP. DUCT TAPE THIS ON.

SHAKE YOUR NEW PERCUSSION INSTRUMENT!

TO MAKE A DRUM, CUT THE BOTTOM OF A BALLOON OFF
AND STRETCH IT ACROSS THE TOP. USE DUCT TAPE OR
A RUBBER BAND AROUND THE EDGES TO KEEP THE BALLOON
ON. TAPE OR GLUE CONSTRUCTION PAPER AROUND THE CAN
SO YOU CAN DECORATE IT.

SAVE AN OLD FOOD JAR, SUCH AS A SPAGHETTI SAUCE OR PICKLE JAR. WASH IT THOROUGHLY.

COLLECT SOME PEBBLES TO PLACE IN THE BOTTOM OF THE JAR FOR DRAINAGE. FILL ABOUT

1/3 OF THE JAR WITH SOIL. PLACE MOSS OR OTHER SMALL STONES ON THE TOP AND INCLUDE

A SMALL PLANT. ADD A SMALL TOY. PLACE IN A WINDOWSILL TO WATCH IT GROW!

BUILD A DOME OUT OF CARDBOARD

SAVE UP CLEAN CARDBOARD BOXES. HANDLE CAREFULLY AND BREAK THEM DOWN.
WHEN YOU ARE READY, WORK WITH AN ADULT TO CUT 8-INCH OR 12-INCH
TRIANGLES, WHICHEVER IS EASIER BASED ON THE CARDBOARD PIECES YOU HAVE.
IT IS IMPORTANT THAT ALL TRIANGLES ARE THE SAME SIZE AND SHAPE.
USE THE FIRST TRIANGLE YOU CUT TO TRACE AND MAKE THE OTHERS.
TAPE SIDES TOGETHER WITH DUCT TAPE.
BUILD A DOME FOR A PET, OR A LARGER DOME FOR YOURSELF!







BE A SUPER SORTER!

CUT OUT THESE SIGNS AND POST ABOVE YOUR GARBAGE, RECYCLING AND FOODCYCLING CONTAINERS AT HOME. AFTER A MEAL, TEACH HOUSEHOLD MEMBERS WHERE ITEMS GO. A COMPLETE LIST OF WHERE THINGS GO IN BELLEVUE CAN BE FOUND AT:

https://bellevuewa.gov/city-government/departments/utilities/manage-your-utility-services/solid-waste/recycle-right







HELP TAKE GARBAGE, RECYCLING AND FOODCYCLING OUT TO CARTS OR DUMPSTERS, WITH PERMISSION FROM AN ADULT IN YOUR HOUSEHOLD. USE THESE TIPS:



- Flatten cardboard boxes for recycling.
- Empty recyclables loose into recycling carts or dumpsters. Do not put plastic bags in the recycling.
- Make sure recyclables are clean, empty, and dry before recycling them.
- Only put food scraps and non-shiny paper in the yard waste bin.

Here are links to see what happens to our materials when they are picked up from our homes:

Recycling at Republic Services:

https://recyclingsimplified.com/for-educators/virtual-field-trips/

Composting at Cedar Grove Composting:

https://www.youtube.com/watch?v=0aiRKS6n3sQ

Garbage disposal at Cedar Hills Regional Landfill:

https://youtu.be/5oLqe7ujCYg



MAKE GREEN GENIUS CHOICES TO PROTECT THE ENVIRONMENT!

ACTIVITY: Which actions best protect the environment? circle the ACTION ON EACH LINE THAT'S THE BEST CHOICE FOR BEING KIND TO THE EARTH.

Buy food that is grown locally Buy food shipped from another country

Use a disposable straw Drink from the glass or cup directly

Drink water out of your tap OR **Drink bottled water**

Run water while you brush your teeth Turn off the water while brushing your teeth OR

Separate waste into a recycling bin, garbage can, and foodcycle bin

Throw everything in the garbage

ACTIVITY: SCAVENGER HUNT

CIRCLE THE ITEMS YOU FIND AROUND YOUR HOUSE OR YARD

- · Rain harrel
- Low flow shower head (ask an adult about this)
- Aerators on sinks (ask an adult about this)
- **Heater on a timer** (ask an adult about this)
- Signs that show what can go in the recycling or in the foodcycling containers
- Container for collecting food scraps and compostable items
- Look for Energy Star logo on washer, dryer, or fridge



GAME: SORT IT. WHERE DOES EACH ITEM BELONG?

Draw a line from each item to the recycling, foodcycling or garbage cart. Check your answers in the answer key at the bottom of this page. Ask other members of your household where they think items should go. How did they do?























GARBAGE: chip bag, plastic utensils, sealed pet waste bag, plastic straws, foil juice pouch, candy wrapper

FUDDICYCLE: apple core, flower, egg shells, fish bones, banana peels, watermelon rind Kecycle, plastic bottle, metal cans, milk carton, newspapers, glass bottle, cardboard box



MAKE GREEN GENIUS CHOICES TO PROTECT THE ENVIRONMENT!

GREEN GENIUS WORD FINDER!

Ν В D E R Α D Ζ C C X W W R M S D Т S Р M 0 C Ε Y Н Y 7 S R C D R D Р E Н K OH0 0 0 W C Е K G F Y 0 Р Ε R 0 C M R Z K W X В M S R S Р F G \Box D D OXН K W 7 Т 0 Ν S R V В Т Н Q Р S K U 0 Α C V G REE Ν G Ε Ν U S W W Ε Ε J W U R Т Α K Ε Ε G Т Ζ F M M F G S 0 K X B Ζ C 7 K J K X O K F 0 B Υ G Q C C R X W R J Q W M L W Χ X S M Ν Q 0 F C S D Т S В C Υ Q M D S В K C Μ R C Ε В G R E X D E Ζ X Т Т F G

FIND THESE WORDS

REDUCE REUSE RECYCLE CONSERVE **EARTH** ENVIRONMENT **ANIMALS** BIRDS **PLANTS** OUTDOORS **FOODCYCLE** COMPOST LAKE **BELLEVUE GREENGENIUS** SORT

GREEN GENIUS

6

CHECK OUT ONLINE GAMES AND ACTIVITIES TO LEARN EVEN MORE!

http://local.republicservices.com/site/washington/resources

https://www.epa.gov/sites/production/files/2017-02/documents/

ws-ourwater-falw-activitypage.pdf

https://climatekids.nasa.gov/

https://www.eia.gov/kids/for-teachers/lesson-plans/pdfs/Activitybook_web.pdf

https://kids.niehs.nih.gov/games/index.htm

https://spaceplace.nasa.gov/ocean-currents/en/

https://www3.epa.gov/recyclecity/

